

# **15kV HIGH VOLTAGE INSULATION TESTER**

- Test insulation resistance up to 30TΩ (30000GΩ).
- Short-circuit current up to 5mA
- Microprocessor controlled.
- 30 insulation test voltages :

500V,	1kV,	1.5kV,	2kV,	2.5kV,	3kV,
3.5kV,	4kV,	4.5kV,	5kV,	5.5kV,	6kV,
6.5kV,	7kV,	7.5kV,	8kV,	8.5kV,	9kV,
9.5kV,	10kV,	10.5kV,	11kV,	11.5kV,	12kV,
12.5kV,	13kV,	13.5kV,	14kV,	14.5kV,	15kV

- AC/DC voltmeter (600V).
- PI (Polarization Index) indication.
- DAR (Dielectric Absorption ratio) indication.
- Auto-ranging on all insulation ranges.
- Backlight function.
- Bargraph indicates test voltage, rise and decay can be observed.
- Menu driven.
- Visual and audible warning if external voltage is present. (≥30Vac or ≥30Vdc)
- Auto-hold function to freeze the reading.
- Overload protection.
- Adjustment for testing time (duration) : 1~30 minutes
- Auto-off.
- Calendar.
- Optical USB to RS-232 data transmission.
- 200 measurement results can be saved in the memory and recalled on the display.
- Safety standard : EN 61010-1 CAT IV 600V EN 61010-2-030 EN 61326-1
- Insulation test voltage up to 15kV.
- Test Insulation Resistance up to  $30 T\Omega$  ( $30000G\Omega$ ).
- Short circuit current up to 5mA.

**STANDARD ELECTRIC WORKS CO., LTD.** www.sew.com.tw

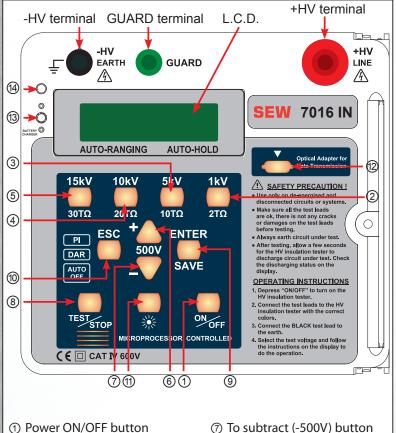
CE



# APPLICATIONS

For testing the insulation resistance of cables, motors, generators, transformers, insulators, high-pressure switches, wiring installations.....etc.

## **Instrument Layout**



to the selected test voltage

(8) TEST/STOP button

10 ESC button

BACKLIT button

(1) Charge indicator

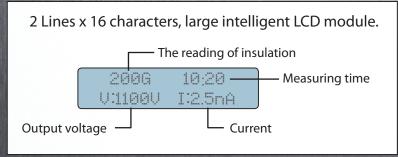
(9) ENTER & SAVE button

(2) CA-232 connection socket

13 Battery-charge socket

- ① Power ON/OFF button
- Insulation resistance test at 1kV button
- Insulation resistance test at 5kV button
- ④ Insulation resistance test at 10kV button
- (5) Insulation resistance test at 15kV button
- (6) To add (+500V) button to the selected test voltage

**Display** 



# SPECIAL FUNCTIONS

#### Voltmeter

When testing insulation resistance while there is a presence of voltage (whether ACV or DCV) on the measured object, conventional insulation testers are highly susceptible to damage. With this new line of insulation testers, it has the ability to switch to voltage detection mode without damaging the instrument once it detects the presence of voltage. It will also display the voltage finding on the LCD screen. With this new and unique function, it will allow the user to safely rule out the possibility of any presence of voltage on the measured object prior to measuring its insulation.

# **DAR** = Dielectric Absorption Ratio

The dielectric absorption ratio is the ratio of the insulation resistance measured at 1 min divided per the insulation resistance measured at 30 seconds. 30 seconds after starting a test, the tester will beep, indicating the operator that the resistance value measured at 30 seconds now has been saved internally. 1 minute after starting a test, the tester will beep again, indicating the user that the DAR result is now computed, and change the display format to now display the DAR result.

DAR : \_\_\_\_\_\_ 30-sec insulation resistance

# PI = Polarization Index

The polarization index or PI is the ratio of the insulation resistance measured at 10 minutes divided per the insulation resistance measured at 1 minute.

10 minutes after starting a test, the tester will beep again, indicating the user that the PI result is now computed, and change the display format to now display the PI result.

- 10-min insulation resistance PI :
  - 1-min insulation resistance

Lower insulation resistance tested takes longer test time, which would deteriorate the specimen. Thus, higher DAR or PI (as close to 1) would create better insulation grade of specimen.

# **SPECIFICATIONS**

Test voltage	From 500Vdc to 15kVdc Adjustable in 500V steps			
Preset buttons	1kV, 5kV, 10kV, 15kV			
Insulation resistance	1000GΩ/0.5kV 1000GΩ at 0.5kV ~ 30TΩ at 15kV			
Accuracy	1kV: 0~200GΩ 5kV: 0~1TΩ 10kV: 0~2TΩ 15kV: 0~3TΩ	±(5%rdg+5dgt)		
Accuracy	1kV: 200GΩ~2TΩ 5kV: 1TΩ~10TΩ 10kV: 2TΩ~20TΩ 15kV: 3TΩ~30TΩ	±20%		
Resolution	1GΩ : 0.001GΩ 10GΩ : 0.01GΩ 100GΩ : 0.1GΩ 1000GΩ : 1GΩ 10TΩ : 10GΩ 30TΩ : 100GΩ			
Short circuit current	up to 5mA			
PI (Polarization Index)				
DAR (Dielectric Absorption Ratio)	$\checkmark$			
Voltmeter	ACV : 30~600V (50/60Hz) DCV : 30~600V Accuracy : ±(2.0%rdg+3dgt) Resolution : 1V			
Current measurement	0.5nA ~ 0.55mA (Depending on the insulation resistance)			
Power source	Rechargeable battery			
Adapter	Input : 100-240Vac, 0.4A, 50-60Hz Output : 24Vdc, 0.62A			
Dimensions	430(L) x 324(W) x 127(D)mm			
Weight	Approx : 6.56kg			
Accessories	Instruction manual Test leads (AL-58, AL-30AG, AL-30HB) Data transmission cable CA-232 Compact disk (CD) for PC interface Alligator clip (AL-23CA) Charger (CHA-7015) Test report			

## **Data Communication Function**

- Downloading saved data to a PC.
- Transferring and showing real-time data to a PC.
- 200 measurement results can be saved in the memory and recalled on the display.

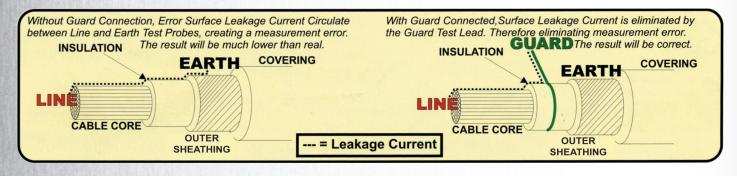


2 = 6

#### Measure the insulation of cable

# SEW





#### Accessories



A complete set of accessories : H.V test leads (AL-30AG AL-30HB), Alligator clip (AL-23CA). H.V Line probe with (AL-58), Data transmission cable (CA-232), Charger (CHA-7015), Compact disk(CD), Instruction manual, Test report.

**STANDARD ELECTRIC WORKS CO., LTD.** www.sew.com.tw 5F., NO.105, JHONGCHENG RD., TUCHENG DIST., NEW TAIPEI CITY 23674, TAIWAN (R.O.C.) TEL: 886-2-22681528 FAX: 886-2-22681529 e-mail: sales@sew.com.tw

Model

7016 IN